

# **Digital Assets Quarterly**

**Chart Pack** 

Your world, indexed

#### **Market Wrap-Up**

- Q3 2022 was a positive quarter for crypto, despite the negative sentiment. The Ethereum Merge was a dominant driver for the whole ecosystem. Although the Merge was a great success, it was a classic "buy the rumor, sell the news" event. Generally speaking, the direction of the whole crypto market is still dominated by FED action and the movement of the USD. Traditional assets including commodities were down, mainly spooked by the FED pivot getting further postponed.
- Interestingly, crypto assets, first and foremost bitcoin, have seen some decoupling in recent weeks. What is exciting about Bitcoin in specifically, is not that it is an inflation hedge or an uncorrelated asset but a non-state control hedge against unstable monetary regimes, wherever those regimes might be. A currency-like asset class that is not controlled by the government is bound to be an important hedge for a growing number of people.
- Correlations and Volatility are coming down in the last quarter indicating that the liquidation event from the
  Terra Luna debacle and the collapse of the 3AC hedge funds is maybe behind us. An encouraging signal
  especially with an equity market, which is still heading towards the recent lows.
- On a category basis, we saw some dispersion in terms of performance. Infrastructure Applications (i.e. scaling solutions, oracles, data management) did much better than the Media & Entertainment categorie (i.e Metaverse, Gaming, Social Token). Bitcoin was slightly positive with a greater outperformance at the end of the quarter.
- On a longer-term basis, centralized exchange tokens have shown a lot of resilience in this bear market.
   People love the combination of utility (discount on fees, using it as collateral, early access to token launches) and economic incentives (some of the revenue gets burned).
- The overall bear market is taking its toll on all asset classes. If you monitor a global market portfolio (global equities, global bonds and commodities) the annualized return since the end of 2014 is just 2.67%. Even with the hard selloff this year the impact of Bitcoin and cryptoassets is still positive. If you add Bitcoin to the portfolio, you could have increased the annualized return to 6.42%, and with a diversified basket (MVDA10 index) even higher to 7.90%.



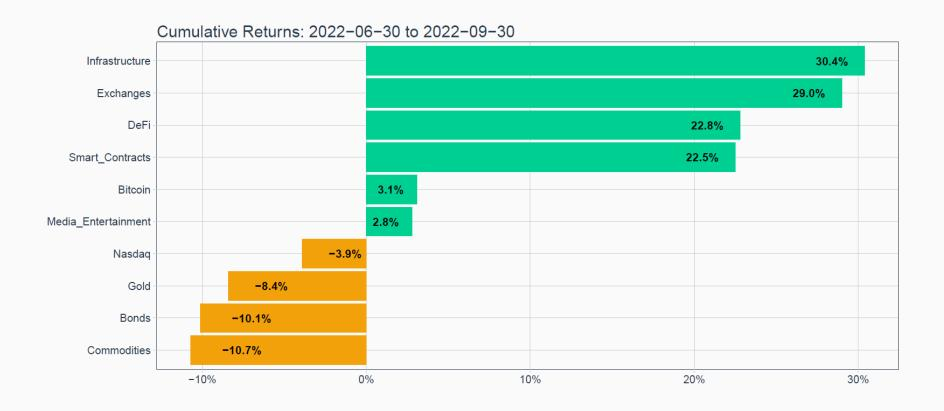
# Digital Asset Returns (USD, ending 30 September 2022)

Q4-2019	Q1-2020	Q2-2020	Q3-2020	Q4-2020	Q1-2021	Q2-2021	Q3-2021	Q4-2021	Q1-2022	Q2-2022	Q3-2022
Smart Contract Platforms 71.2%	Mid-Cap 3.0%	Ethereum 70.8%	Ethereum 58.4%	Bitcoin 163.2%	Small-Cap 361.2%	Ethereum 14.2%	Smart Contract Platforms 71.2%	Media & Entertainment 62.0%	Bitcoin -3.7%	Exchanges -53.3%	Infrastructure Applications 34.8%
Small-Cap 45.3%	Ethereum 1.7%	Small-Cap 62.2%	Smart Contract Platforms 36.2%	Ethereum 103.1%	Mid-Cap 300.1%	Smart Contract Platforms -9.0%	Small-Cap 45.3%	Exchanges 43.2%	Top 10 -11.2%	Bitcoin -58.2%	Ethereum 31.6%
Mid-Cap 41.8%	Top 10 -3.2%	Smart Contract Platforms 56.6%	Top 10 34.5%	Top 10 93.1%	Smart Contract Platforms 256.6%	Top 10 -14.8%	Mid-Cap 41.8%	Ethereum 25.6%	Ethereum -12.7%	Top 10 -64.3%	Exchanges 29.0%
Ethereum 41.5%	Smart Contract Platforms -3.6%	Bitcoin 42.5%	Mid-Cap 26.5%	Smart Contract Platforms 73.0%	Top 10 174.2%	Mid-Cap -19.4%	Ethereum 41.5%	Mid-Cap 14.9%	Smart Contract Platforms -12.9%	Mid-Cap -64.5%	Decentralized Finance 21.1%
Top 10 37.2%	Bitcoin -10.8%	Top 10 34.8%	Bitcoin 17.6%	Mid-Cap 40.9%	Ethereum 153.8%	Small-Cap -29.3%	Top 10 37.2%	Infrastructure Applications 13.6%	Mid-Cap -15.3%	Decentralized Finance -67.2%	Mid-Cap 19.7%
Bitcoin 25.8%	Small-Cap -14.5%	Mid-Cap 32.0%	Small-Cap -7.8%	Small-Cap 37.2%	Bitcoin 107.9%	Bitcoin -42.1%	Exchanges 35.1%	Small-Cap 12.9%	Exchanges -15.8%	Small-Cap -67.8%	Smart Contract Platforms 18.2%
							Bitcoin 25.8%	Top 10 12.4%	Small-Cap -20.0%	Ethereum -68.4%	Top 10 15.8%
							Infrastructure Applications 21.0%	Bitcoin 10.5%	Infrastructure Applications -27.4%	Infrastructure Applications -71.0%	Small-Cap 6.1%
								Smart Contract Platforms 9.9%	Decentralized Finance -28.4%	Smart Contract Platforms -71.7%	Media & Entertainment 5.8%
								Decentralized Finance -9.0%	Media & Entertainment -32.3%	Media & Entertainment -76.9%	Bitcoin 3.1%

Source: MarketVector Indexes. Index returns are the equal weighted returns of underlying Thematic indexes listed in Exhibit 2.



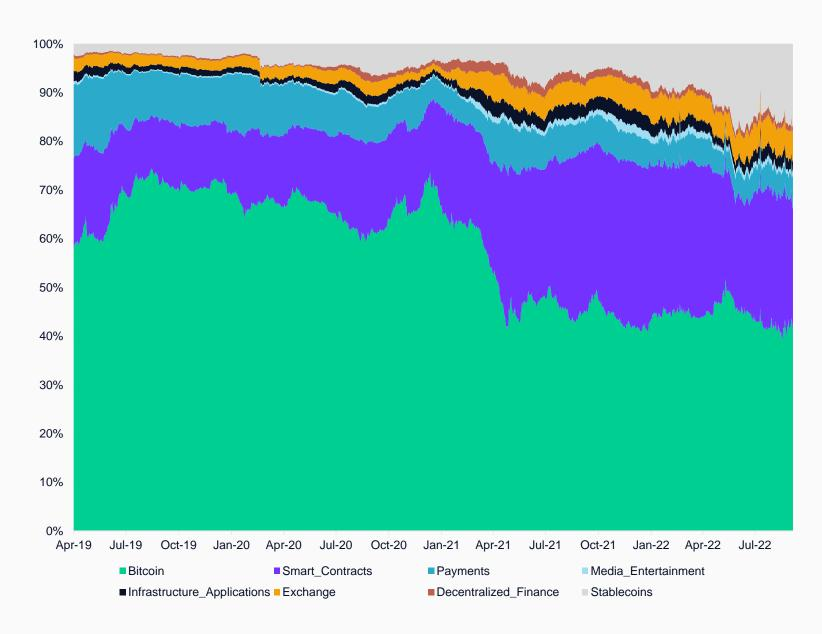
#### **Cross Asset Return**



Source: MarketVector Indexes™, Yahoo Finance. Indexes used MVBTC, MVCEX, MVDF, MVIAP, MVME, MVSC. Traditional returns based on ETF returns from GLD, TLT, GSG and QQQ. Daily log returns used since 2021-03-31.



## **Category Dominance**

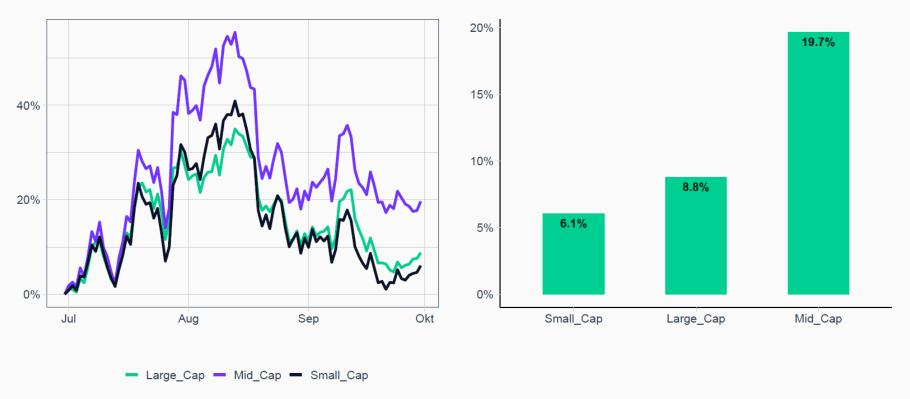


Source: MarketVector, data as of Sep 30, 2022. Dominance: Market Cap of category index in relation to the total market cap of the digital asset universe.



### Performance according to size Q3/2022





Source: MarketVector, data as of Sep 30, 2022. Indexes used: MVDA10 = Large Cap, MVDAMC = Mid Cap, MVDASC = Small Cap. The MVIS® CryptoCompare Digital Assets 100 Large-Cap Index (MVDALC) is a market cap-weighted index which tracks the performance of the 20 largest digital assets in the MVIS CryptoCompare Digital Assets 100 Index. The MVIS® CryptoCompare Digital Assets 100 Mid-Cap Index (MVDAMC) is a market cap-weighted index which tracks the performance of the 30 mid-size digital assets in the MVIS CryptoCompare Digital Assets 100 Index. The MVIS® CryptoCompare Digital Assets 100 Index. The MVIS® CryptoCompare Digital Assets 100 Index. The MVIS® CryptoCompare Digital Assets 100 Index.



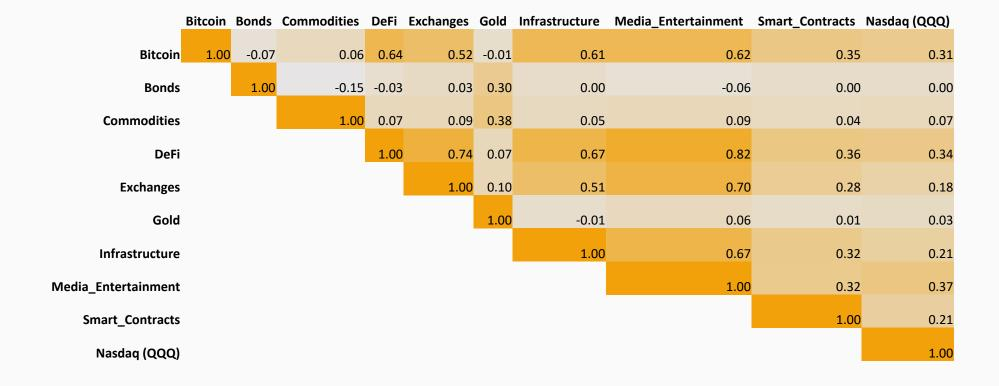
### **Category Index Performance Q3/2022**







#### **Correlation Matrix**



Source: MarketVector Indexes™, Yahoo Finance. Indexes used MVBTC, MVCEX, MVDF, MVIAP, MVME, MVSC. Traditional returns based on ETF returns from GLD, GSG and QQQ. Daily log returns used since 2021-03-31.



## **Rolling Correlations**



Source: Source: MarketVector Indexes™, Yahoo Finance. Indexes used MVBTC, MVCEX, MVDF, MVIAP, MVME, MVSC. Traditional returns based on ETF returns from QQQ. Daily log returns used since 2021-03-31.



## **Rolling Volatility**



Source: Source: MarketVector Indexes™. Indexes used MVBTC, MVCEX, MVDF, MVIAP, MVME, MVSC.



#### **Risk & Return**

Risk & Return since 2021-03-31



	AnnualizedReturn	AnnualizedSharpe(Rf=3.38%)	AnnualizedStdDev	max Drawdown
Bitcoin	-39.54%	-0.71	58.92%	72.61%
DeFi	-52.68%	-0.56	96.50%	91.49%
Media_Entertainment	-62.03%	-0.71	89.30%	91.47%
Exchanges	-7.89%	-0.14	76.51%	70.79%
Infrastructure	-48.66%	-0.55	91.59%	88.14%
Smart_Contracts	-24.87%	-0.35	78.13%	82.12%

Source: Source: MarketVector Indexes™. Indexes used MVBTC, MVCEX, MVDF, MVIAP, MVME, MVSC. Daily returns used since 2021-03-31.



#### **Asset Allocation: Adding Crypto to a Global Market Portfolio (GMP)**





	AnnualizedReturn	AnnualizedSharpe(Rf=3.38%)	AnnualizedStdDev	max Drawdown
GMP	2.67%	0.33	8.00%	19.39%
GMP + 5% Bitcoin	6.42%	0.68	9.49%	22.89%
GMP + 5% MVDA10	7.90%	0.79	10.01%	23.20%

Source: Source: MarketVector Indexes™, Yahoo Finance. Indexes used MVBTC, MVDA10. Traditional returns based on ETF from ACWI, BND, GSG. Daily returns used since 2014-12-31.



# Index Returns (USD, ending 30 September 2022)

MVBTC         Single Token         MVBTC         MVIS CryptoCompare Bitcoin         Bitcoin         10.23.17         01.31.12         3.1%         -58.2%         -3.7%         10.5%           MVALGOV         Single Token         MVALGOV         MVIS CryptoCompare Algorand VWAP Close Index         Algorand         12.22.21         06.30.19         22.2%         -70.5%         44.5%         9.8%           MVAVAXV         Single Token         MVAVAXV         MVIS CryptoCompare Avalanche VWAP Close Index         Chainlink         03.07.22         10.31.19         28.6%         -66.2%         13.0%         -14.8%           MVETH         Single Token         MVETH         MVIS CryptoCompare Ethereum Index         Ethereum         10.23.17         08.31.15         31.6%         -68.4%         12.7%         25.6%           MVFTTV         Single Token         MVFTTV         MVIS CryptoCompare Ethereum Index         FTT         12.22.21         11.30.21         3.1%         -54.1%         27.5%         -21.7%           MVNEARV         Single Token         MVFTTV         MVIS CryptoCompare Ethereum Index         NEAR         03.07.22         09.30.20         12.6%         -77.5%         -9.5%         133.2%           MVMATICV         Single Token         MVIS CryptoCompare Digital Asset Sole Index </th <th>Ann Draw- Ann Ret Stdev Down 33.4% 78.9% -40.5% 14.0% 117.5% -55.9%</th>	Ann Draw- Ann Ret Stdev Down 33.4% 78.9% -40.5% 14.0% 117.5% -55.9%
MVBTC         Single Token         MVBTC         MVIS CryptoCompare Bitcoin         Bitcoin         10.23.17         01.31.12         3.1%         58.2%         -3.7%         10.5%           MVALGOV         Single Token         MVIS CryptoCompare Algorand VWAP Close Index         Algorand         12.22.1         06.30.19         22.2%         70.5%         44.5%         9.8%           MVAVAXV         Single Token         MVINKV         MVIS CryptoCompare Avalanche VWAP Close Index         Chainlink         03.07.22         10.31.19         28.6%         66.2%         13.0%         -14.8%           MVETH         Single Token         MVETH         MVIS CryptoCompare Ethereum Index         Ethereum         10.23.17         08.31.15         31.6%         -68.4%         12.7%         25.5%           MVFTTV         Single Token         MVIS CryptoCompare FTX Token VVAP Close Index         NEAR         03.07.22         11.30.21         31.5         -54.1%         27.7%         22.7%           MVMATICV         Single Token         MVINEARY         MVIS CryptoCompare POlygon VVAP Close Index         NEAR         03.07.22         09.30.20         12.6%         -75.7%         9.8%         133.2%           MVXARP         Single Token         MVXRP         MVIS CryptoCompare Digital Assets 100 Index	33.4% 78.9% -40.5%
MVALGOV Single Token MVALGOV MVIS CryptoCompare Algorand VWAP Close Index Algorand 12.22.1 06.30.19 22.24 -70.5% -44.5% 9.8% 10.00 1	
MVAVAXV         Single Token         MVAVAXV         MVIS CryptoCompare Avalanche VWAP Close Index         Avalanche         11.18.21         09.30.20         7.3%         83.7%         7.7%         62.4%           MVLINKV         Single Token         MVLINKV         MVIS CryptoCompare Chainlink VWAP Close Index         Chainlink         03.07.22         10.31.19         28.6%         66.2%         13.0%         -14.8%           MVETH         Single Token         MVETH         MVIS CryptoCompare Ethereum Index         Ethereum         10.23.17         08.31.15         31.6%         68.4%         12.7%         25.6%           MVFTTV         Single Token         MVFTTV         MVIS CryptoCompare ETX Token VWAP Close Index         FTT         12.22.21         11.30.21         3.1%         54.1%         27.5%         -21.7%           MVNRARV         Single Token         MVFTTV         MVIS CryptoCompare NEAR VWAP Close Index         NEAR         03.07.22         09.30.20         12.6%         -77.5%         -9.8%         133.2%           MVXARD Single Token         MVXRP         MVIS CryptoCompare Digital Assets 100         NEAR         03.07.22         09.30.20         77.5%         -9.8%         133.2%           MVXRP Single Token         MVXRP         MVXRP         NUS CryptoCompare Digital Assets	14.0% 117.5% -55.9%
MVLINKV Single Token MVLINKV MVIS CryptoCompare Chainlink VWAP Close Index  MVETH Single Token MVETH MVIS CryptoCompare Ethereum Index  Ethereum 10.23.17 08.31.15 13.6% -66.4% 12.7% 25.6% MVFTTV Single Token MVFTTV MVIS CryptoCompare Ethereum Index  MVETH Single Token MVFTTV MVIS CryptoCompare ETX Token VWAP Close Index  MVFTTV Single Token MVFTTV MVIS CryptoCompare FTX Token VWAP Close Index  MVETH 12.22.21 11.30.21 3.1% -54.1% 27.5% -21.7% MVNEARV Single Token MVNEARV MVIS CryptoCompare NEAR VWAP Close Index  MVART Single Token MVMATICV MVIS CryptoCompare Polygon VWAP Close Index  MVXRP Single Token MVXRP MVIS CryptoCompare XRP Index  XRP 10.23.17 01.31.15 51.9% -60.7% -4.6% -11.1% MVDA MVIS CryptoCompare Digital Assets 100 Index  MVDAD Multi Token MVDA MVIS CryptoCompare Digital Assets 5 Index  Top 100 10.23.17 12.31.14 18.6% -64.6% -11.7% 14.4% MVDAD MVIS CryptoCompare Digital Assets 5 Index  Top 5 10.23.17 12.31.14 15.8% -64.5% -11.2% 12.4% MVDAD MVIS CryptoCompare Digital Assets 5 Index  Top 25 10.23.17 12.31.14 15.8% -64.5% -11.2% 12.4% MVDAD MVIS CryptoCompare Digital Assets 5 Index  Top 25 10.23.17 12.31.14 15.8% -64.5% -15.2% 11.0% MVDADC MVIDAC MVIS CryptoCompare Digital Assets 100 Large-Cap Index  MVDALC Multi Token MVDALC MVIS CryptoCompare Digital Assets 100 Small-Cap Mid-Cap 10.23.17 12.31.14 17.9% -64.5% -15.2% 11.0% MVDASC MVIS CryptoCompare Digital Assets 100 Small-Cap Mid-Cap 10.23.17 12.31.14 17.9% -64.5% -15.2% 11.0% MVDASC MVIS CryptoCompare Digital Assets 100 Small-Cap Mid-Cap 10.23.17 12.31.14 17.9% -64.5% -15.3% 14.9% MVDASC MVIS CryptoCompare Optimum Global Cryptosestel Index  MVDASC Multi Token MVDASC MVIS CryptoCompare Optimum Global Cryptosestel Index  MVDASC Multi Token MVGCFI MVIS CryptoCompare Optimum Global Cryptosestel Index  MVGCFI Multi Token MVGCFI MVIS CryptoCompare Optimum Global Cryptosestel Index  MVGCFI Multi Token MVGCFI MVIS CryptoCompare Optimum Global Cryptosestel Index  MVGCFI Multi Token MVGCFI MVIS CryptoCompare Optimum Global Cryptosestel Index  MVGCFI Multi Tok	
MVETH         Single Token         MVETH         MVS CryptoCompare Ethereum Index         Ethereum         10.23.17         08.31.15         31.6%         66.8%         12.7%         25.6%           MVFTTV         Single Token         MVETH         MVIS CryptoCompare FTX Token VWAP Close Index         FTT         12.22.21         11.30.21         3.1%         -54.1%         27.7%         >21.7%           MVNEARV         Single Token         MVFTTV         MVIS CryptoCompare PTX Token VWAP Close Index         NEAR         03.07.22         09.30.20         12.6%         -77.5%         -9.8%         133.2%           MVMATICV         Single Token         MVMATICV         MVIS CryptoCompare Polygon VWAP Close Index         NEAR         03.07.22         09.30.20         77.9%         -74.7%         -34.8%         133.2%           MVXRP         Single Token         MVMATICV         MVIS CryptoCompare Polygon VWAP Close Index         XRP         10.23.17         01.31.15         51.9%         -60.7%         -4.6%         -11.1%           MVXRP         Single Token         MVXRP         MVIS CryptoCompare Digital Assets 100 Index         Top 10         10.23.17         12.31.14         9.3%         -58.5%         -10.1%         11.0%           MVDALD         MVIS CryptoCompare Digital Assets 100 Index	
MVFTTV         Single Token         MVFTTV         MVIS CryptoCompare FIX Token VWAP Close Index         FTT         12.22.21         11.30.21         3.1% 54.1% 27.5% 21.7%           MVNEARV         Single Token         MVNEARV         MVIS CryptoCompare NEAR VWAP Close Index         NEAR         03.07.22         09.30.20         12.6% 77.5% 9.8% 133.2%           MVMATICV         Single Token         MVMATICV         MVIS CryptoCompare Polygon VWAP Close Index         Polygon         11.18.21 09.30.20 77.9% 74.7% 34.8% 135.1%           MVXRP         Single Token         MVXRP         MVIS CryptoCompare XRP Index         XRP         10.23.17 01.31.15 51.9% 60.7% 4.6% -11.1%           MVDA         Multi Token         MVDA         MVIS CryptoCompare Digital Assets 100 Index         Top 100         10.23.17 12.31.14 9.3% 58.5% -10.1% 11.0%           MVDA10         Multi Token         MVDA5         MVIS CryptoCompare Digital Assets 100 Index         Top 10         10.23.17 12.31.14 15.8% 64.3% -11.2% 12.4%           MVDA10         Multi Token         MVDA10         MVIS CryptoCompare Digital Assets 100 Large-Cap Index         Top 25         10.23.17 12.31.14 15.4% 65.7% -15.2% 11.0%           MVDALC         Multi Token         MVDAMC         MVIS CryptoCompare Digital Assets 100 Large-Cap Index         Large-Cap         10.23.17 12.31.14 19.7% 64.5% -15.3% 14.9%           MVDASC         Mult	
MVNEARV         Single Token         MVNEARV         MVIS CryptoCompare NEAR VWAP Close Index         NEAR         03.07.22         09.30.20         12.6%         -77.5%         -9.8%         133.2%           MVMATICV         Single Token         MVMATICV         WVIS CryptoCompare Polygon VWAP Close Index         Polygon         11.18.21         09.30.20         77.9%         -74.7%         -34.8%         135.1%           MVXRP         Single Token         MVXRP         MVIS CryptoCompare NRP Index         XRP         10.23.17         01.31.15         51.9%         -60.7%         -4.6%         -11.1%           MVDA         Multi Token         MVDA         MVIS CryptoCompare Digital Assets 100 Index         Top 100         10.23.17         12.31.14         9.3%         -58.5%         -10.1%         11.0%           MVDA10         Multi Token         MVDA5         MVIS CryptoCompare Digital Assets 10         Top 10         10.23.17         12.31.14         15.8%         -64.3%         -11.2%         12.4%           MVDA25         Multi Token         MVDA25         MVIS CryptoCompare Digital Assets 25 Index         Top 25         10.23.17         12.31.14         15.4%         -65.7%         -15.2%         11.0%           MVDALC         Multi Token         MVDALC         MVIS Crypto	96.3% 111.7% -47.7%
MVMATICV         Single Token         MVMATICV         MVIS CryptoCompare Polygon VWAP Close Index         Polygon         11.18.21         09.30.20         77.9%         -74.7%         -34.8%         135.1%           MVXRP         Single Token         MVXRP         MVIS CryptoCompare XRP Index         XRP         10.23.17         01.31.15         51.9%         -60.7%         -4.6%         -11.1%           MVDA         Multi Token         MVDA         MVIS CryptoCompare Digital Assets 100 Index         Top 100         10.23.17         12.31.14         9.3%         -58.5%         -10.1%         11.0%           MVDA5         Multi Token         MVDA5         MVIS CryptoCompare Digital Assets 5 Index         Top 10         10.23.17         12.31.14         18.6%         -64.6%         11.7%         14.4%           MVDA10         Multi Token         MVDA10         MVIS CryptoCompare Digital Assets 5 Index         Top 10         10.23.17         12.31.14         15.8%         -64.6%         11.2%         12.4%           MVDA25         Multi Token         MVDA25         MVIS CryptoCompare Digital Assets 25 Index         Top 25         10.23.17         12.31.14         15.4%         -65.7%         -15.2%         11.0%           MVDACE         Multi Token         MVDAC         MVIS Crypt	
MVXRP         Single Token         MVXRP         MVIS CryptoCompare XRP Index         XRP         10.23.17         01.31.15         51.9%         -60.7%         -4.6%         -11.1%           MVDA         Multi Token         MVDA         MVIS CryptoCompare Digital Assets 100 Index         Top 100         10.23.17         12.31.14         9.3%         -58.5%         -10.1%         11.0%           MVDA5         Multi Token         MVDA5         MVIS CryptoCompare Digital Assets 5 Index         Top 5         10.23.17         12.31.14         18.6%         -64.6%         -11.7%         14.4%           MVDA10         Multi Token         MVDA10         MVIS CryptoCompare Digital Assets 10         Top 10         10.23.17         12.31.14         15.8%         -64.6%         -11.2%         12.4%           MVDA25         Multi Token         MVDA25         MVIS CryptoCompare Digital Assets 25 Index         Top 25         10.23.17         12.31.14         15.4%         -65.7%         -15.2%         11.0%           MVDALC         Multi Token         MVDALC         MVIS CryptoCompare Digital Assets 100 Large-Cap Index         Large-Cap         10.23.17         12.31.14         8.8%         -57.6%         -9.2%         10.6%           MVDAMC         Multi Token         MVDAMC         MVIS Cryp	
MVDA         Multi Token         MVDA         MVIS CryptoCompare Digital Assets 100 Index         Top 100         10.23.17         12.31.14         9.3% -58.5% -10.1%         11.0%           MVDA5         Multi Token         MVDA5         MVIS CryptoCompare Digital Assets 5 Index         Top 5         10.23.17         12.31.14         18.6% -64.6% -11.7%         14.4%           MVDA10         Multi Token         MVDA10         MVIS CryptoCompare Digital Assets 10         Top 10         10.23.17         12.31.14         15.8% -64.3% -11.2%         12.4%           MVDA25         Multi Token         MVDA25         MVIS CryptoCompare Digital Assets 100 Large-Cap Index         Top 25         10.23.17         12.31.14         15.4% -65.7% -15.2%         11.0%           MVDAMC         Multi Token         MVDALC         MVIS CryptoCompare Digital Assets 100 Large-Cap Index         Large-Cap         10.23.17         12.31.14         8.8% -57.6% -9.2% 10.6%         10.6%           MVDAMC         Multi Token         MVDAMC         MVIS CryptoCompare Digital Assets 100 Small-Cap         Mid-Cap         10.23.17         12.31.14         8.8% -57.6% -9.2% 10.6%           MVDASC         Multi Token         MVDASC         MVIS CryptoCompare Digital Assets 100 Small-Cap         Small-Cap         10.23.17         12.31.14         6.1% -67.8% -20.0% 12.9% <tr< td=""><td></td></tr<>	
MVDA5 Multi Token MVDA5 MVIS CryptoCompare Digital Assets 5 Index Top 5 10.23.17 12.31.14 18.6% -64.6% -11.7% 14.4% MVDA10 Multi Token MVDA10 MVIS CryptoCompare Digital Assets 10 Top 10 10.23.17 12.31.14 15.8% -64.3% -11.2% 12.4% MVDA25 Multi Token MVDA25 MVIS CryptoCompare Digital Assets 25 Index Top 25 10.23.17 12.31.14 15.4% -65.7% -15.2% 11.0% MVDALC Multi Token MVDALC MVIS CryptoCompare Digital Assets 100 Large-Cap Index Large-Cap 10.23.17 12.31.14 15.4% -65.7% -15.2% 11.0% MVDAMC Multi Token MVDAMC MVIS CryptoCompare Digital Assets 100 Mid-Cap Mid-Cap 10.23.17 12.31.14 19.7% -64.5% -15.3% 14.9% MVDASC Multi Token MVDASC MVIS CryptoCompare Digital Assets 100 Small-Cap Small-Cap 10.23.17 12.31.14 6.1% -67.8% -20.0% 12.9% MVLEADV Multi Token MVDASC MVIS CryptoCompare Crypto Leaders VWAP Close Index Crypto Leaders 12.07.21 12.31.18 8.4% -66.5% -10.2% 7.3% MVGCFI Multi Token MVGCFI MVIS CryptoCompare Optimum Global Cryptoasset Index Weiss Tech Adoption Rating 12.16.20 12.31.17 12.9% -62.9% -10.0% 11.8% MVWTAR Multi Token MVWTAR Weiss MVIS Top Tech Adoption Rating Index Weiss Tech Adoption Rating 12.16.20 12.31.17 12.9% -62.9% -10.0% 11.8%	22.6% 175.8% -66.5%
MVDA10         Multi Token         MVDA10         MVIS CryptoCompare Digital Assets 10         Top 10         10.23.17         12.31.14         15.8%         -64.3%         -11.2%         12.4%           MVDA25         Multi Token         MVDA25         MVIS CryptoCompare Digital Assets 25 Index         Top 25         10.23.17         12.31.14         15.4%         -65.7%         -15.2%         11.0%           MVDALC         Multi Token         MVDALC         MVIS CryptoCompare Digital Assets 100 Large-Cap Index         Large-Cap         10.23.17         12.31.14         8.8%         -57.6%         -9.2%         10.6%           MVDAMC         Multi Token         MVDAMC         MVIS CryptoCompare Digital Assets 100 Mid-Cap         Mid-Cap         10.23.17         12.31.14         19.7%         -64.5%         -15.3%         14.9%           MVDASC         Multi Token         MVDASC         MVIS CryptoCompare Digital Assets 100 Small-Cap         Small-Cap         10.23.17         12.31.14         6.1%         -67.8%         -20.0%         12.9%           MVLEADV         Multi Token         MVIS CryptoCompare Crypto Leaders VWAP Close Index         Crypto Leaders         12.07.21         12.31.18         8.4%         -66.5%         -10.2%         7.3%           MVGCFI         Multi Token         MVIS C	42.1% 77.0% -35.2%
MVDA25 Multi Token MVDA25 MVIS CryptoCompare Digital Assets 25 Index  Top 25  10.23.17  12.31.14  15.46  -65.76  -15.26  11.06  MVDALC Multi Token MVDALC MVIS CryptoCompare Digital Assets 100 Large-Cap Index  MVDAMC Multi Token MVDAMC MVIS CryptoCompare Digital Assets 100 Mid-Cap  MVDASC Multi Token MVDASC MVIS CryptoCompare Digital Assets 100 Mid-Cap  MVDASC Multi Token MVDASC MVIS CryptoCompare Digital Assets 100 Small-Cap  MVLEADV Multi Token MVLEADV MVIS CryptoCompare Crypto Leaders VWAP Close Index  Crypto Leaders  Top 25  10.23.17  12.31.14  15.46  -65.76  -9.26  10.65  -9.26  10.65  -9.26  10.65  -9.26  10.65  -9.26  10.65  -9.26  10.65  -9.26	47.4% 92.3% -40.4%
MVDALC Multi Token MVDALC MVIS CryptoCompare Digital Assets 100 Large-Cap Index  MVDAMC Multi Token MVDAMC MVIS CryptoCompare Digital Assets 100 Mid-Cap Mid-Cap 10.23.17 12.31.14 19.7% -64.5% -15.3% 14.9%  MVDASC Multi Token MVDASC MVIS CryptoCompare Digital Assets 100 Mid-Cap Mid-Cap 10.23.17 12.31.14 19.7% -64.5% -15.3% 14.9%  MVLEADV Multi Token MVLEADV MVIS CryptoCompare Crypto Leaders VWAP Close Index Crypto Leaders 12.07.21 12.31.18 8.4% -66.5% -10.2% 7.3%  MVGCFI Multi Token MVGCFI MVIS CryptoCompare Optimum Global Cryptoasset Index Fixed Multi Coins  Fixed Multi Coins 02.18.22 12.31.20 12.0% -64.5% -9.2% 6.7%  MVWTAR Multi Token MVWTAR Weiss MVIS Top Tech Adoption Rating Index Weiss Tech Adoption Rating 12.16.20 12.31.17 12.9% -62.9% -10.0% 11.8%	53.2% 93.7% -38.6%
MVDAIC Multi Token MVDAMC MVIS CryptoCompare Digital Assets 100 Large-Cap Index 10.23.17 12.31.14 8.8% -57.6% -9.2% 10.6% MVDAMC MVIS CryptoCompare Digital Assets 100 Mid-Cap Mid-Cap 10.23.17 12.31.14 19.7% -64.5% -15.3% 14.9% MVDASC MVIS CryptoCompare Digital Assets 100 Mid-Cap Small-Cap 10.23.17 12.31.14 6.1% -67.8% -20.0% 12.9% MVLEADV Multi Token MVDASC MVIS CryptoCompare Digital Assets 100 Small-Cap Small-Cap 10.23.17 12.31.14 6.1% -67.8% -20.0% 12.9% MVLEADV MULT Token MVLEADV MVIS CryptoCompare Crypto Leaders VWAP Close Index Crypto Leaders 12.07.21 12.31.18 8.4% -66.5% -10.2% 7.3% MVGCFI Multi Token MVGCFI MVIS CryptoCompare Optimum Global Cryptoasset Index Fixed Multi Coins 02.18.22 12.31.20 12.0% -64.5% -9.2% 6.7% MVWTAR Multi Token MVWTAR Weiss MVIS Top Tech Adoption Rating Index Weiss Tech Adoption Rating 12.16.20 12.31.17 12.9% -62.9% -10.0% 11.8%	48.8% 98.7% -35.0%
MVDASC Multi Token MVDASC MVIS CryptoCompare Digital Assets 100 Small-Cap Small-Cap 10.23.17 12.31.14 6.1% -67.8% -20.0% 12.9% MVIEADV Multi Token MVLEADV MVIS Cryptocompare Crypto Leaders VWAP Close Index Crypto Leaders 12.07.21 12.31.18 8.4% -66.5% -10.2% 7.3% MVGCFI Multi Token MVGCFI MVIS CryptoCompare Optimum Global Cryptoasset Index Fixed Multi Coins 02.18.22 12.31.20 12.0% -64.5% -9.2% 6.7% MVWTAR Multi Token MVWTAR Weiss MVIS Top Tech Adoption Rating Index Weiss Tech Adoption Rating 12.16.20 12.31.17 12.9% -62.9% -10.0% 11.8%	41.5% 76.1% -35.4%
MVLEADV Multi Token MVLEADV MVIS Cryptocompare Crypto Leaders VWAP Close Index Crypto Leaders 12.07.21 12.31.18 8.4% -66.5% -10.2% 7.3% MVGCFI Multi Token MVGCFI MVIS CryptoCompare Optimum Global Cryptoasset Index Fixed Multi Coins 02.18.22 12.31.20 12.0% -64.5% -9.2% 6.7% MVWTAR Multi Token MVWTAR Weiss MVIS Top Tech Adoption Rating Index Weiss Tech Adoption Rating 12.16.20 12.31.17 12.9% -62.9% -10.0% 11.8%	68.1% 95.9% -33.7%
MVGCFI Multi Token MVGCFI MVIS CryptoCompare Optimum Global Cryptoasset Index Fixed Multi Coins  O2.18.22 12.31.20 12.09 -64.59 -9.29 6.79  MVWTAR Multi Token MVWTAR Weiss MVIS Top Tech Adoption Rating Index Weiss Tech Adoption Rating 12.16.20 12.31.17 12.99 -62.99 -10.09 11.89	27.5% 103.3% -38.0%
MVGCFI Multi Token MVGCFI MVIS CryptoCompare Optimum Global Cryptoasset Index 02.18.22 12.31.20 12.0% -64.5% -9.2% 6.7% MVWTAR Multi Token MVWTAR Weiss MVIS Top Tech Adoption Rating Index Weiss Tech Adoption Rating 12.16.20 12.31.17 12.9% -62.9% -10.0% 11.8%	52.4% 94.1% -38.4%
MVCEV Multi Token MVCEV Market Vector Centralized Exchanges Index Fychanges 0.6 01 22 02 20 21 20 07 52 20 4	51.1% 87.0% -42.0%
INITION INTO TOKEH INITIONE INTO INTO INTO THE INITIONE INTO INTO INTO INTO INTO INTO INTO INTO	
MVDF Multi Token MVDF MVIS CryptoCompare Decentralized Finance Decentralized Finance 10.08.21 01.31.21 22.8% -69.4% -22.4% -9.0%	
MVDFLE Multi Token MVDFLE MVIS CryptoCompare Decentralized Finance Leaders Decentralized Finance 10.08.21 01.31.21 19.3% -65.0% -34.3% -9.1%	
MVIAP Multi Token MVIAP MVIS CryptoCompare Infrastructure Application Infrastructure Applications 10.08.21 12.31.20 30.4% -70.1% -27.1% 14.4%	
MVIALE Multi Token MVIALE MVIS CryptoCompare Infrastructure Application Leaders Infrastructure Applications 10.08.21 12.31.20 39.2% -71.8% -27.8% 12.8%	
MVME Multi Token MVME MVIS CryptoCompare Media & Entertainment Media & Entertainment 10.08.21 03.31.21 2.8% -76.5% -33.7% 40.1%	
MVMELE Multi Token MVMELE MVIS CryptoCompare Media & Entertainment Leaders Media & Entertainment 10.08.21 03.31.21 8.8% -77.3% -30.8% 83.8%	
MVSC Multi Token MVSC MVIS CryptoCompare Smart Contract Smart Contract Platforms 10.08.21 12.31.17 22.5% -70.9% -12.9% 14.3%	75.8% 108.4% -43.5%
Count Country to Distriction	62.1% 125.5% -43.9%

Source: MarketVector Indexes™. Price Return Indexes. Ratios based on monthly returns.



#### **Digital Asset Classification Scheme**

There is currently no standard definition of digital assets types, as there are for securities in various jurisdictions. Drawing distinctions between different types of digital assets is important because the regulatory treatment of a particular digital asset depends in large part on whether or not it is a "security". MarketVector Indexes™ categorizes digital asset coins into distinct, non-overlapping categories that form the building blocks of a new crypto classification scheme. Categories capture the value and use case related to a coin. Using a qualitative process, each coin is categorized into one category.

Category	Definition	Examples
DeFi	Financial services built on top of distributed networks with no central intermediaries	Uniswap, Aave
Exchange	Tokens owned and operated by a centralized cryptocurrency exchange	Binance, FTX
Infrastructure Applications	A decentralized computer program designed to perform specific tasks	Polygon, Chainlink
Media & Entertainment	Used to reward users for content, games, gambling or social media	Axie Infinity, Basic Attention Token
Payments	Digital, non-stable money for use in a distributed network	Bitcoin Cash, Litecoin, wallet apps
Smart Contract Platforms	Blockchain protocol designed to host variety of self-developed and 3rd party applications	Ethereum, Cardano, Solana
Stablecoins	Designed to minimize volatility by pegging to a more stable asset	Tether, USDC
Store of value	Designed to hold or increase purchasing power over time	Bitcoin



#### **Important Disclosure**

Copyright © 2022 by MarketVector Indexes GmbH ('MarketVector') All rights reserved. The MarketVector family of indexes (MarketVectorTM, Bluestar®, MVIS®) is protected through various intellectual property rights and unfair competition and misappropriation laws. MVIS® is a registered trademark of Van Eck Associates Corporation that has been licensed to MarketVector. MarketVectorTM and MarketVector IndexesTM are pending trademarks of Van Eck Associates Corporation. BlueStar®, BlueStar Indexes®, BIGI® and BIGITech® are trademarks of MarketVector Indexes GmbH.

Redistribution, reproduction and/or photocopying in whole or in part are prohibited without written permission. All information provided by MarketVector is impersonal and not tailored to the needs of any person, entity or group of persons. MarketVector receives compensation in connection with licensing its indexes to third parties. You require a license from MarketVector to launch any product that is linked to a MarketVectorTM Index to use the index data for any business purpose and for all use of the MarketVectorTM name or name of the MarketVectorTM Index. Past performance of an index is not a guarantee of future results.

It is not possible to invest directly in an index. Exposure to an asset class represented by an index is available through investable instruments based on that index. MarketVector does not sponsor, endorse, sell, promote or manage any investment fund or other investment vehicle that is offered by third parties and that seeks to provide an investment return based on the performance of any index. MarketVector makes no assurance that investment products based on the index will accurately track index performance or provide positive investment returns. MarketVector is not an investment advisor, and it makes no representation regarding the advisability of investing in any such investment fund or other investment vehicle. A decision to invest in any such investment fund or other investment vehicle should not be made in reliance on any of the statements set forth in this document.

Investments into crypto currencies and/or digital assets are subject to material and high risk including the risk of total loss. The calculated prices may not be achieved by investors as the calculated price is based on prices from different trading platforms. Furthermore, an investment into crypto currencies and/or digital assets may become illiquid depending on the trading platform or investment product used for the specific investment. Investors should carefully review all risk factors disclosed by the relevant trading platform or in the product documents of relevant investment products.

Prospective investors are advised to make an investment in any such fund or other vehicle only after carefully considering the risks associated with investing in such funds, as detailed in an offering memorandum or similar document that is prepared by or on behalf of the issuer of the investment fund or other vehicle. Inclusion of a security within an index is not a recommendation by MarketVector to buy, sell, or hold such security, nor is it considered to be investment advice.

All information shown prior to the index launch date is simulated performance data created from backtesting ("Simulated past performance"). Simulated past performance is not actual but hypothetical performance based on the same or fundamentally the same methodology that was in effect when the index was launched. Simulated past performance may materially differ from the actual performance. Actual or simulated past performance is no guarantee for future results.

These materials have been prepared solely for informational purposes based upon information generally available to the public from sources believed to be reliable. No content contained in these materials (including index data, ratings, credit-related analyses and data, model, software or other application or output therefrom) or any part thereof (Content) may be modified, reverse-engineered, reproduced or distributed in any form by any means, or stored in a database or retrieval system, without the prior written permission of MarketVector. The Content shall not be used for any unlawful or unauthorized purposes. MarketVector and its third-party data providers and licensors (collectively "MarketVector Parties") do not guarantee the accuracy, completeness, timeliness or availability of the Content. MarketVector Parties are not responsible for any errors or omissions, regardless of the cause, for the results obtained from the use of the Content. THE CONTENT IS PROVIDED ON AN "AS IS" BASIS. MARKETVECTOR PARTIES DISCLAIM ANY AND ALL EXPRESS OR IMPLIED WARRANTIES, INCLUDING, BUT NOT LIMITED TO, ANY WARRANTIES OF MERCHANTABILITY OR FITNESS FOR A PARTICULAR PURPOSE OR USE, FREEDOM FROM BUGS, SOFTWARE ERRORS OR DEFECTS, THAT THE CONTENT'S FUNCTIONING WILL BE UNINTERRUPTED OR THAT THE CONTENT WILL OPERATE WITH ANY SOFTWARE OR HARDWARE CONFIGURATION. In no event shall MarketVector Parties be liable to any party for any direct, incidental, exemplary, compensatory, punitive, special or consequential damages, costs, expenses, legal fees, or losses (including, without limitation, lost income or lost profits and opportunity costs) in connection with any use of the Content even if advised of the possibility of such damages.

