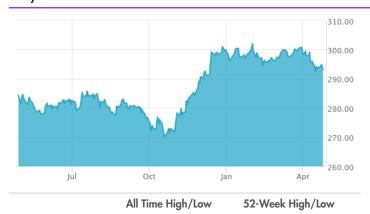


# MVIS® Moody's Analytics US BBB Corporate Bond Index

302.00/269.96

The MVIS® Moody's Analytics US BBB Corporate Bond index (MVBI) is designed to track the performance of U.S. dollar-denominated BBB rated corporate bonds issued in the U.S. domestic market by U.S. and non-U.S. issuers that exhibit a low risk of being downgraded to non-investment grade, and offer an excess spread over its fair value based on proprietary credit risk metrics developed by Moody's Analytics.

## **Key Features**



327.13/81.10

### **Amount Outstanding**

At least 750 mln USD.

#### Maturity

To be included in the index bonds must have a minimum of 12 months remaining to maturity.

### Weighting Cap

5% per corporate bond issuer, 25% per sector.

### Review

Monthly.

### Index Data

**Total Return Index** 

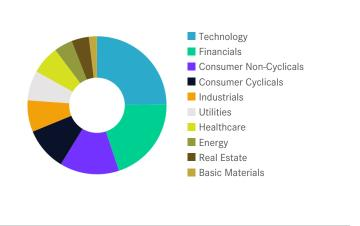
INDEX PARAMETERS				
Launch Date	19 Nov 2020			
Туре	Bond			
Currency	USD			
Base Date/Base Value	31 Mar 2007 / 1,000.00			
Components	389			
Market Value bn USD	0.00			

DESCRIPTIVES	
Average Yield to Maturity	6.10
Average Modified Duration	6.31
Average Years to Maturity	9.92
Average Coupon	4.39
Yield to Worst	6.08
Current Yield	4.86

PERFORMANO	CE		
1 Day	-0.35%	1 Year	2.849
MTD	-2.16%	3 Years	-2.389
3MTD	-1.82%	5 Years	2.369
YTD	-2.25%	7 Years	6.509
Absolute		Annualised	

## Sector Weightings

Sector	Count	Weight
Technology	88	24.75%
Financials	80	20.03%
Consumer Non-Cyclicals	55	13.79%
Consumer Cyclicals	46	10.06%
Industrials	28	7.37%
Utilities	30	6.98%
Healthcare	19	6.60%
Energy	17	4.27%
Real Estate	18	4.07%
Basic Materials	7	1.86%

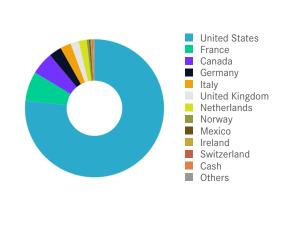




# MVIS® Moody's Analytics US BBB Corporate Bond Index

## Country Weightings

Country	Count	Weight
United States	300	76.77%
France	27	6.90%
Canada	23	5.30%
Germany	7	2.95%
Italy	9	2.49%
United Kingdom	7	1.92%
Netherlands	8	1.86%
Norway	2	0.54%
Mexico	2	0.37%
Ireland	1	0.31%
Switzerland	1	0.22%
Cash	1	0.22%
Others	1	0.17%



### Index Components

Top Components by Weight	Coupon	Maturity	Country	Weight
Deutsche Telekom International Finan	8.75%	15 Jun 2030	DE	1.01%
Centene Corporation	4.62%	15 Dec 2029	US	0.76%
Broadcom Corporation/Broadcom Cayman	3.88%	15 Jan 2027	US	0.69%
T-Mobile USA Inc.	3.88%	15 Apr 2030	US	0.69%
Verizon Communications Inc.	4.33%	21 Sep 2028	US	0.69%
Fiserv Inc.	3.50%	01 Jul 2029	US	0.68%
Sprint Capital Corporation	6.88%	15 Nov 2028	US	0.65%
Charter Communications Operating LLC	4.91%	23 Jul 2025	US	0.65%
Verizon Communications Inc.	4.02%	03 Dec 2029	US	0.63%
Verizon Communications Inc.	2.36%	15 Mar 2032	US	0.63%
Citigroup Inc.	5.83%	13 Feb 2034	US	0.60%
Altria Group Inc.	5.95%	14 Feb 2049	US	0.59%
Subtotal				8.27%

Count	Weight	
-	_	
388	99.78%	
1	0.22%	
	-	

Maturity Breakdown	Count	Weight	
0 - 3 Years	83	21.61%	
3 - 5 Years	74	17.77%	
5 - 7 Years	58	16.89%	
7 - 10 Years	61	16.03%	
10 - 15 Years	16	4.00%	
15 - 20 Years	25	5.46%	
20+ Years	72	18.23%	

## Symbols

	Symbol	ISIN	WKN	Sedol	Bloomberg	Reuters	Telekurs
Total Return Index	MVBI	DE000A2QHZG9	A2QHZG	BMFKGM2	MVBI	.MVISMVBI	58474566

For further information visit www.marketvector.com

Nothing on this factsheet shall be considered a solicitation to buy or an offer to sell a security, or any other product or service, to any person in any jurisdiction where such offer, solicitation, purchase or sale would be unlawful under the laws of such jurisdiction. Neither MarketVector Indexes GmbH nor any of its licensors makes any warranties or representations, express or implied, to the user with respect to any of the data contained herein. The data is provided for informational purposes only, and the Company shall not be responsible or liable for the accuracy, usefulness or availability of any information transmitted or made available through it. The MarketVector<sup>TM</sup> family of indexes (MarketVector<sup>TM</sup>, Bluestar<sup>®</sup>, MVIS<sup>®</sup>) is protected through various intellectual property rights and unfair competition and misappropriation laws. MVIS<sup>®</sup> is a registered trademark of Van Eck Associates Corporation that has been licensed to MarketVector Indexes GmbH. MarketVector Indexes MarketVector Indexes GmbH. You require a licence to launch any product whose performance is linked to the value of a particular MarketVector<sup>TM</sup> Index and for all use of the MarketVector<sup>TM</sup> name or name of the MarketVector<sup>TM</sup> Index in the marketing of the product.