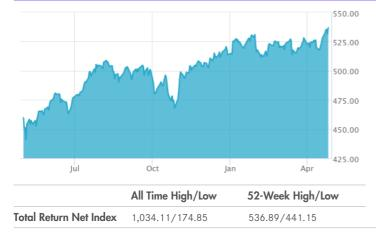
🕅 MarketVector Indexes

MarketVector[™] US Business Development Companies Liquid Index

The MarketVector[™] US Business Development Companies Liquid Index (MVBIZD) tracks the performance of the largest and most liquid Business Development Companies that are listed and incorporated in the United States. This is a modified market cap-weighted index, and only includes companies that qualify as a Business Development Company, which means it must be organized under the laws of, and have its principal place of business in the U.S., be registered with the Securities Exchange Commision, and have elected to be regulated as a BDC under the Investment Company Act of 1940. MVBIZD covers at least 90% of the investable universe.

Key Features



Size and Liquidity Requirements

Full MCap of at least 150 mln USD. Three month average-daily-trading volume of at least 1 mln USD at a review and also at the previous two reviews. At least 250,000 shares traded per month over the last six months at a review and also at the previous two reviews.

Pure-Plav

Includes only BDC companies.

Diversification

Company weightings are capped at 20%.

Review

Quarterly.

Index Data

Country

United States

Launch Date	04 Aug 2011	Components
Туре	Sector	Volatility (25
Currency	USD	Full MCap br
Base Date	29 Jun 2007	Float MCap
Base Value	1,000.00	Correlation*
		* 449.01 4.014// 5

Count

26

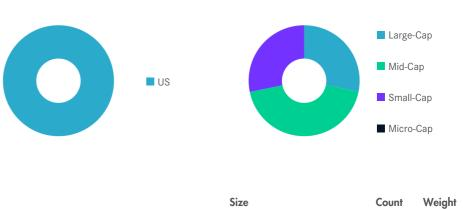
Components	26
Volatility (250 days)	11.75
Full MCap bn USD	60.97
Float MCap bn USD	57.61
Correlation* (250 days)	0.65
* MSCI ACWI Financials	

FUNDAMENTALS*		ANNUALISED PERFORMANCE*		
Price/Earnings Trailing	9.14	1 Month	2.52%	
Price/Book	1.02	1 Year	18.91%	
Price/Sales	4.37	3 Years	0.47%	
Price/Cash Flow	9.65	5 Years	0.49%	
Dividend Yield	9.72	7 Years	-3.63%	
* as of 31 Mar 2024		* Total Return Net Inde	x	

as of 31 Mar 2024



Weight 100.00%



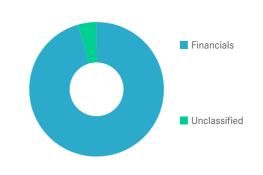
Count	Weight
3	28.18%
9	43.57%
14	28.25%
0	0.00%
	3

MarketVector Indexes

MarketVector[™] US Business Development Companies Liquid Index

Sector Weightings

Sector	Count	Weight
Financials	25	95.53%
Unclassified	1	4.47%



Index Components

Top Components by Weight	Country	Weight
ARES CAPITAL CORP	US	14.88%
BLUE OWL CREDIT ADVISORS	US	6.80%
FS KKR CAPITAL CORP	US	6.66%
BLACKSTONE SECURED LENDING FUND	US	6.50%
GOLUB CAPITAL BDC INC	US	5.30%
MAIN STREET CAPITAL CORP	US	5.14%
HERCULES CAPITAL INC	US	4.99%
MORGAN STANLEY DIRECT LENDING FUND	US	4.47%
SIXTH STREET SPECIALTY LENDING	US	4.46%
GOLDMAN SACHS BDC INC	US	4.25%
PROSPECT CAPITAL CORP	US	4.19%
OAKTREE SPECIALTY LENDING CORP	US	4.12%
Subtotal		71.75%

Best Performing Components	YTD	1 Day	
SIXTH STREET SPECIALTY LENDING	3.00%	2.60%	
GOLUB CAPITAL BDC INC	18.65%	2.17%	
TRINITY CAPITAL INC	8.12%	2.02%	
SLR INVESTMENT CORP	6.04%	1.70%	
BLACKROCK TCP CAPITAL CORP	-9.69%	1.61%	

Worst Performing Components	YTD	1 Day
MORGAN STANLEY DIRECT LENDING FUND	6.36%	-0.37%
CAPITAL SOUTHWEST CORP	12.14%	0.39%
GLADSTONE INVESTMENT CORP	2.58%	0.42%
FS KKR CAPITAL CORP	0.71%	0.52%
PROSPECT CAPITAL CORP	-8.19%	0.57%

Symbols

	Symbol	ISIN	WKN	Sedol	Bloomberg	Reuters	Telekurs
Price Index	MVBIZD	DE000SLA0BP9	SLAOBP	B4PXXJ1	MVBIZD	.MVBIZD	13529313
Total Return Net	MVBIZDTR	DE000SLA0DC3	SLAODC	B3WXLP9	MVBIZDTR	.MVBIZDTR	13529314
Total Return Gross	MVBIZDTG	DE000SLA2BG4	SLA2BG	B9GVVW8	MVBIZDTG	.MVBIZDTG	20682113

For further information visit www.marketvector.com

Nothing on this factsheet shall be considered a solicitation to buy or an offer to sell a security, or any other product or service, to any person in any jurisdiction where such offer, solicitation, purchase or sale would be unlawful under the laws of such jurisdiction. Neither MarketVector Indexes GmbH nor any of its licensors makes any warranties or representations, express or implied, to the user with respect to any of the data contained herein. The data is provided for informational purposes only, and the Company shall not be responsible or liable for the accuracy, usefulness or availability of any information transmitted or made available through it. The MarketVectorTM family of indexes (MarketVectorTM, Bluestar[®], MVIS[®]) is protected through various intellectual property rights and unfair competition and misappropriation laws. MVIS[®] is a registered trademark of Van Eck Associates Corporation that has been licensed to MarketVector Indexes GmbH. MarketVectorTM and MarketVector IndexesTM are pending trademarks of Van Eck Associates Corporation. BlueStar[®], BlueStar Indexes[®], BlGI[®] and BlGITech[®] are trademarks of MarketVector Indexes GmbH. You require a licence to launch any product whose performance is linked to the value of a particular MarketVectorTM Index and for all use of the MarketVectorTM name or name of the MarketVectorTM Index in the marketing of the product.