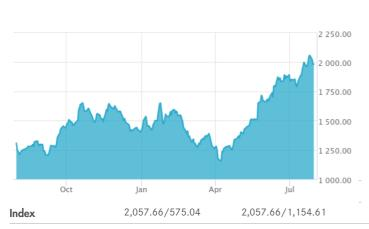


MVIS® Global Uranium & Nuclear Energy Index

The MVIS® Global Uranium & Nuclear Energy Index (MVNLR) tracks the performance of the largest and most liquid companies in the global uranium and nuclear energy industries. This is a modified market cap-weighted index, and only includes companies that generate at least 50% of their revenue from uranium and nuclear energy. MVNLR covers at least 90% of the investable universe.

Key Features



Size and Liquidity Requirements

Full MCap of at least 150 mln USD. Three month average-daily-trading volume of at least 1 mln USD at a review and also at the previous two reviews. At least 250,000 shares traded per month over the last six months at a review and also at the previous two reviews.

Pure-Play

Companies have to generate at least 50% revenues from nuclear energy segment.

Diversification

Company weightings are capped at 8%.

Review

Quarterly.

Index Data

INDEX PARAM	METERS		
Launch Date	18 Jul 2012	Components	25
Туре	Hard Asset	Volatility (250 days)	32.65
Currency	USD	Full MCap bn USD	339.40
Base Date	29 Dec 2006	Float MCap bn USD	215.96
Base Value	1,000.00	Correlation* (250 days)	0.47
		* *************************************	

^{*} MSCI ACWI Utilities

FUNDAMENTALS*	
Price/Earnings Trailing	65.61
Price/Book	2.89
Price/Sales	3.51
Price/Cash Flow	10.09
Dividend Yield	1.51
f 20 I 2025	

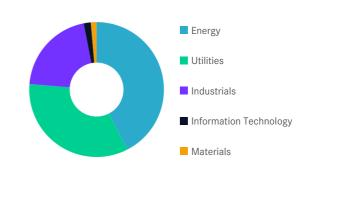
^{*} as of 30 Jun 2025

ANNUALISED PERFORMANCE*			
1 Month	4.79%		
1 Year	51.10%		
3 Years	29.07%		
5 Years	21.58%		
Since Inception	3.75%		

^{*} Total Return Net Index

Sector Weightings

Sector	Count	Weight
Energy	11	42.48%
Utilities	7	33.84%
Industrials	5	20.59%
Information Technology	1	1.73%
Materials	1	1.36%

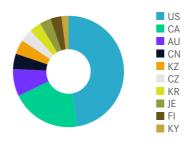


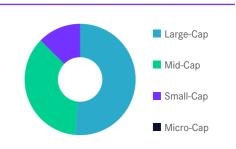


MVIS® Global Uranium & Nuclear Energy Index

Country and Size Weightings

/		J
Country	Count	Weight
United States	9	47.44%
Canada	5	20.30%
Australia	4	7.95%
China	1	4.48%
Kazakhstan	1	4.19%
Czechia	1	3.70%
South Korea	1	3.39%
Jersey	1	3.30%
Finland	1	3.23%
Cayman Islands	1	2.02%





Size	Count	Weight
Large-Cap (> 6 bn)	10	51.49%
Mid-Cap (1.5 bn - 6 bn)	9	35.85%
Small-Cap (0.2 bn - 1.5 bn)	6	12.65%
Micro-Cap (0.0 bn - 0.2 bn)	0	0.00%

Index Components

Top Components by Weight	Country	Weight
CONSTELLATION ENERGY CORPORATION	US	8.32%
CAMECO CORP	CA	7.22%
BWX TECHNOLOGIES INC	US	5.92%
PUBLIC SVC ENTERPRISE	US	5.64%
CENTRUS ENERGY CORP	US	5.64%
URANIUM ENERGY CORP	US	5.47%
DENISON MINES CORP	CA	5.00%
NUSCALE POWER CORP	US	4.81%
CGN POWER CO LTD	CN	4.48%
OKLO INC	US	4.40%
NAK KAZATOMPROM AO	KZ	4.19%
NEXGEN ENERGY LTD	CA	4.10%
Subtotal		65.19%

Best Performing Components	YTD	1 Day
OKLO INC	256.24%	6.51%
CONSTELLATION ENERGY CORPORATION	54.83%	4.46%
NUSCALE POWER CORP	181.71%	3.14%
BOSS ENERGY LIMITED	-19.91%	2.88%
NANO NUCLEAR ENERGY ORD	44.89%	1.75%

Worst Performing Components	YTD	1 Day
SILEX SYSTEMS LTD	-14.24%	-10.03%
ENERGY FUELS INC	77.58%	-3.80%
CGN MINING CO LTD	27.27%	-3.69%
ENCORE ENERGY CORP	-21.41%	-3.25%
PALADIN ENERGY LTD	-11.94%	-2.69%

Symbols

	Symbol	ISIN	WKN	Sedol	Bloomberg	Reuters	Telekurs
Price Return	MVNLR	DE000SLA0VH4	SLAOVH	B70X922	MVNLR	.MVNLR	19096084
Total Return Net	MVNLRTR	DE000SLA0VJ0	SLAOVJ	B7MGHC5	MVNLRTR	.MVNLRTR	19096087
Total Return Gross	-	-	-	-	-	-	-



MVIS® Global Uranium & Nuclear Energy Index

For further information visit www.marketvector.com

Nothing on this factsheet shall be considered a solicitation to buy or an offer to sell a security, or any other product or service, to any person in any jurisdiction where such offer, solicitation, purchase or sale would be unlawful under the laws of such jurisdiction. Neither MarketVector Indexes GmbH nor any of its licensors makes any warranties or representations, express or implied, to the user with respect to any of the data contained herein. The data is provided for informational purposes only, and the Company shall not be responsible or liable for the accuracy, usefulness or availability of any information transmitted or made available through it. The MarketVectorTM family of indexes (MarketVectorTM, Bluestar[®]), MVIS[®]) is protected through various intellectual property rights and unfair competition and misappropriation laws. MVIS[®] is a registered trademark of Van Eck Associates Corporation that has been licensed to MarketVector Indexes GmbH. MarketVectorTM and MarketVector IndexesTM are pending trademarks of Van Eck Associates Corporation. BlueStar[®], BlueStar Indexes[®], BIGI[®] and BIGITech[®] are trademarks of MarketVector Indexes GmbH. You require a licence to launch any product whose performance is linked to the value of a particular MarketVectorTM Index and for all use of the MarketVectorTM name or name of the MarketVectorTM Index in the marketing of the product.