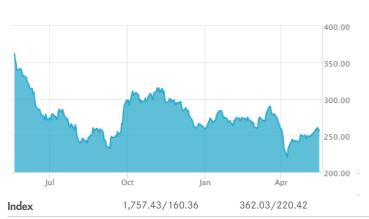


MVIS® Global Rare Earth/Strategic Metals Index

The MVIS® Global Rare Earth/Strategic Metals Index (MVREMX) tracks the performance of the largest and most liquid companies in the global rare earth and strategic metals industry. This is a modified market cap-weighted index, and only includes companies that generate at least 50% of their revenue from rare earth and strategic metals or that have ongoing mining projects that have the potential to generate at least 50% of the company's revenue from rare earth and strategic metals. The index includes refiners, recyclers, and producers of rare earth and strategic metals and minerals. MVREMX covers at least 90% of the investable universe.

Key Features



Size and Liquidity Requirements

Full MCap of at least 150 mln USD. Three month average-daily-trading volume of at least 1 mln USD at a review and also at the previous two reviews. At least 250,000 shares traded per month over the last six months at a review and also at the previous two reviews.

Pure-Play

Companies have to generate at least 50% revenues from rare earth and strategic metals.

Diversification

Company weightings are capped at 8%.

Review

Quarterly.

Index Data

INDEX PARAM	METERS		
Launch Date	13 Oct 2010	Components	21
Туре	Hard Asset	Volatility (250 days)	27.85
Currency	USD	Full MCap bn USD	58.81
Base Date	28 Dec 2007	Float MCap bn USD	27.72
Base Value	1,000.00	Correlation* (250 days)	0.78
		* MUIS Clobal Cloop Took Mate	la av Chin

MVIS Global Clean-Tech Metals ex-China * as of 30 Apr 2025

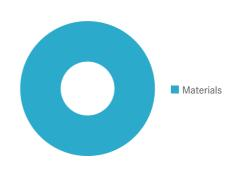
FUNDAMENTALS*	
Price/Earnings Trailing	-59.45
Price/Book	1.45
Price/Sales	1.42
Price/Cash Flow	11.51
Dividend Yield	1.66

ANNUALISED PERFORMANCE*			
1 Month	5.86%		
1 Year	-27.37%		
3 Years	-24.56%		
5 Years	5.90%		
Since Inception	-7.54%		

^{*} Total Return Net Index

Sector Weightings

Sector	Coun	t Weight
Materials	21	100.00%

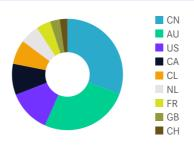


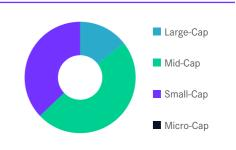


MVIS® Global Rare Earth/Strategic Metals Index

Country and Size Weightings

,		0			
Country	Count	Weight			
China	6	30.75%			
Australia	5	25.92%			
United States	2	12.39%			
Canada	3	9.07%			
Chile	1	7.04%			
Netherlands	1	5.61%			
France	1	4.17%			
United Kingdom	1	2.81%			
Switzerland	1	2.25%			





Size	Count	Weight
Large-Cap (> 6 bn)	2	14.48%
Mid-Cap (1.5 bn - 6 bn)	9	48.40%
Small-Cap (0.2 bn - 1.5 bn)	10	37.12%
Micro-Cap (0.0 bn - 0.2 bn)	0	0.00%

Index Components

Top Components by Weight	Country	Weight
CHINA NORTHERN RARE EARTH GROUP HIGH	CN	7.58%
QUIMICA Y MINERA CHIL-SP ADR	CL	7.04%
ALBEMARLE CORP	US	6.90%
LYNAS RARE EARTHS LTD	AU	6.32%
PILBARA MINERALS LTD	AU	6.26%
LIONTOWN RESOURCES LTD	AU	5.75%
AMG ADVANCED METALLURGICAL GROUP NV	NL	5.61%
MP MATERIALS CORP	US	5.48%
SHENGHE RESOURCES HOLDINGS-A	CN	4.89%
JINDUICHENG MOLYBDENUM CO LTD CLASS	CN	4.86%
BAOJI TITANIUM INDUSTRY CO-A	CN	4.69%
XIAMEN TUNGSTEN CO LTD-A	CN	4.68%
Subtotal		70.06%

Best Performing Components	YTD	1 Day
LIONTOWN RESOURCES LTD	60.38%	3.05%
XIAMEN TUNGSTEN CO LTD-A	8.10%	2.87%
VULCAN ENERGY RESOURCES LTD	-11.75%	2.58%
LYNAS RARE EARTHS LTD	23.07%	2.57%
BAOJI TITANIUM INDUSTRY CO-A	7.38%	1.54%

Worst Performing Components	YTD	1 Day	
LITHIUM AMERICAS CORP	-5.75%	-9.96%	
SIGMA LITHIUM CORP	-41.35%	-4.78%	
SHENGHE RESOURCES HOLDINGS-A	23.70%	-4.23%	
PILBARA MINERALS LTD	-26.41%	-3.21%	
ERAMET	1.26%	-2.39%	

Symbols

	Symbol	ISIN	WKN	Sedol	Bloomberg	Reuters	Telekurs
Price Return	MVREMX	DE000SLA0RE9	SLAORE	B4QYVK0	MVREMX	.MVREMX	11888315
Total Return Net	MVREMXTR	DE000SLA0RF6	SLAORF	B4V5FZ1	MVREMXTR	.MVREMXTR	11888308
Total Return Gross	-	-	-	-	-	-	-



MVIS® Global Rare Earth/Strategic Metals Index

For further information visit www.marketvector.com

Nothing on this factsheet shall be considered a solicitation to buy or an offer to sell a security, or any other product or service, to any person in any jurisdiction where such offer, solicitation, purchase or sale would be unlawful under the laws of such jurisdiction. Neither MarketVector Indexes GmbH nor any of its licensors makes any warranties or representations, express or implied, to the user with respect to any of the data contained herein. The data is provided for informational purposes only, and the Company shall not be responsible or liable for the accuracy, usefulness or availability of any information transmitted or made available through it. The MarketVectorTM family of indexes (MarketVectorTM, Bluestar[®]), MVIS[®]) is protected through various intellectual property rights and unfair competition and misappropriation laws. MVIS[®] is a registered trademark of Van Eck Associates Corporation that has been licensed to MarketVector Indexes GmbH. MarketVectorTM and MarketVector IndexesTM are pending trademarks of Van Eck Associates Corporation. BlueStar[®], BlueStar Indexes[®], BIGI[®] and BIGITech[®] are trademarks of MarketVector Indexes GmbH. You require a licence to launch any product whose performance is linked to the value of a particular MarketVectorTM Index and for all use of the MarketVectorTM name or name of the MarketVectorTM Index in the marketing of the product.